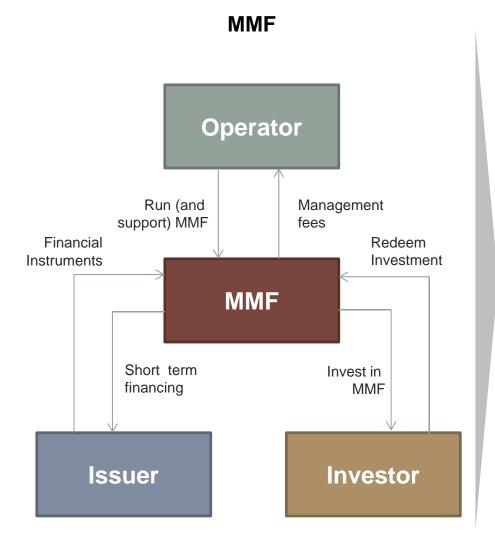
EUROPEAN / AMERICAN MMF

Review of the new regulations

Money Market Funds - MMF

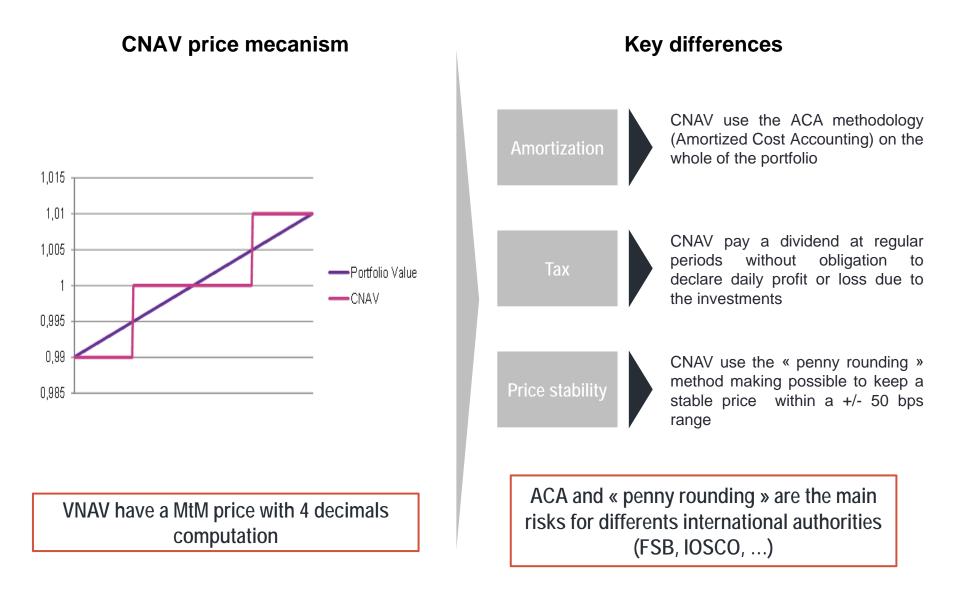


Rationale of the investor's choice

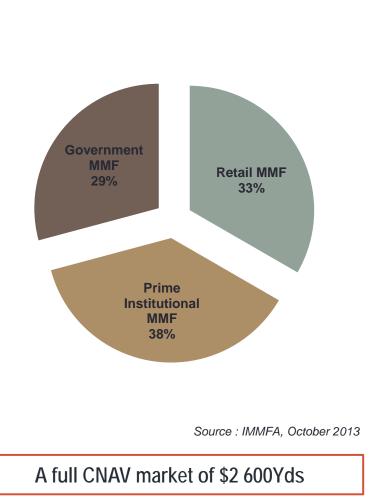
Main reasons

- **Daily liquidity :** same day liquidity or the day after without any penalty,
- **Diversification :** in line with the ESMA rules, the funds have to invest in at least 6 different names with a cap of 20 % per name,
- **Risk :** investment in high quality paper (A2/P2/F2 minimum) with an external rating
- 4 **Depository :** need for an external depository with a strict segregation of the assets

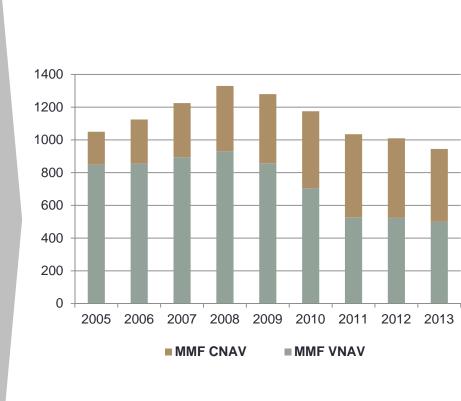
Two types : CNAV and VNAV



Two structurally-different markets



US MMF

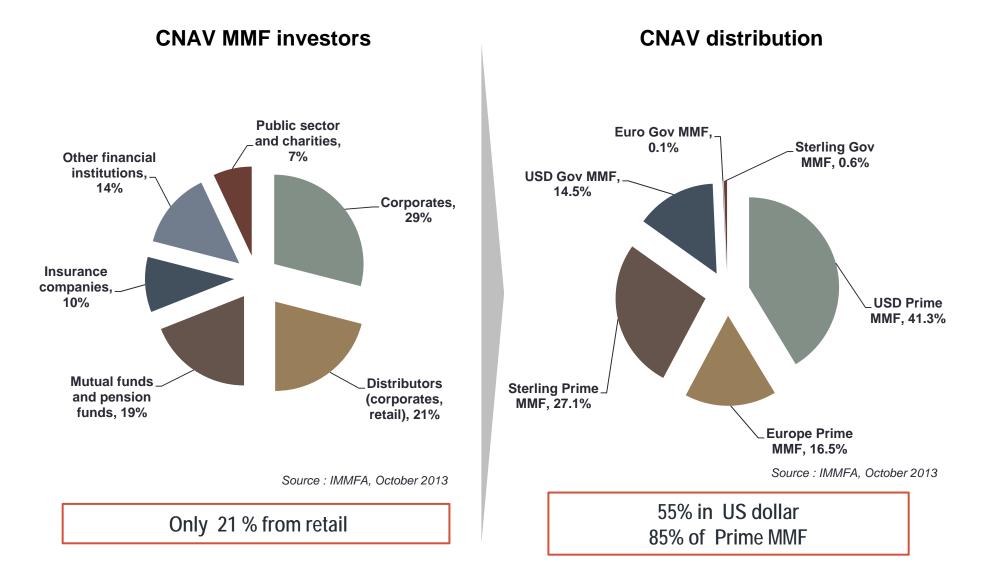


European MMF

Source : IMMFA, October 2013

A market of €953 Mds€ with a split 53%/47% VNAV/CNAV

European CNAV investors are mainly institutional



Main investments in bank papers (~90-95%)

.

		Allocation	Banks	Govies	Corpo
Euro Prime	France	34%	28,4%	4,6%	1%
CNAV MMF	Germany	15,5%	14%	0,7%	0,7%
(87Mds\$)	UK	10,2%	10,2%	0%	0%
	US	5,7%	2,7%	0%	3%
terling Prime		Allocation	Banks	Govies	Corpo
	France	15,5%	14%	1,5%	0%
IAV MMF	Germany	12,1%	11,6%	0%	0,5%
43Mds\$)	UK	15,7%	15,1%	0,4%	0,2%
	US	6,5%	5,5%	0%	0,7%
	X				
ollar Prime		Allocation	Banks	Govies	Corpo
	France	17%	16,1%	0,8%	0,1%
NAV MMF	Germany	7,8%	7,7%	0%	0,1%
19Mds\$)	UK	7,3%	7,2%	0%	0,1%

US

15,2%

7,4%

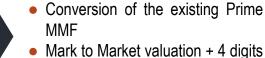
5,7%

2,1%

US MMF regulations decided by the SEC in July 2014

3 types of funds

Floating NAV MMF



(1,0000\$)

Retail MMF

- No change for the CNAV Retail
 MMF
- « fees and gates » principle and shadow price with 4 digits



- No change for the Government CNAV MMF with a minumum oft 99,5% in cash or T-Bills
- No « fees and gates »

Only Prime CNAV MMF are impacted by the 2a-7 rule from SEC (38% of the US market)

Some details

- « Fees and gates » :
 - « Fees » : Possibility for a liquidity fee when assets less than 1 week are below 30 %; Obligation below 10% (100bp)
 - « Gates » : Possibility to freeze the repayment when liquid assets are below the 30% for a maximum of 10 days
 - \Rightarrow Gates already in place in Europe for AIF and UCITS

New regulation :

- diversification ratio at 5% maximum per group
- stress tests mandatory and KYC policy
- More transparency

Tax :

- Tax simplification for floating NAV
- Wash sale in case of losses

Transposition of the US regulations in Europe ?

Funding structure

1 061Yds€ of eligible assets for European MMF with 62% of sovereign or supras

Туре	%	Total (k€)
Supra	15%	154 703
Sovereign	47%	499 136
Covered	16%	172 977
Other (banks, corporates,)	22%	234 800

Less securitization in the European Banking system compared to the US

Possible risks in Europe

4 Errors to avoid

- **Diversification :** being too strict on diversification ratios will increase the sovereign part rather than banks (38% of bank issuances are MMF)
- 2 **Liquidity :** the 1 wk minimum liquidity ratios at 30% may push investments to US treasuries
- **Gates :** gates already exists in UCITS and AIF regulations.
 - **Gvt MMF :** the European prime CNAV are 85% of the CNAV market with investments at around 90-95% in banks. Some US funds have already communicated a conversion of their Prime CNAV funds to Gvt MMF(Fidelity, Federated),

Source : BCE, Dec 2012

ECON commission proposal

CNAV/VNAV	 3 types of CNAV : Retail CNAV, Govt CNAV and LVNAV (Low volatility Net Asset Value) with ACA for investments up to 90 days, MtM above 2 types of VNAV : short term and standard : differences in diversification and liquidity ratios
Capital buffer	 Disparition of the capital buffer proposal Obligation of liquidity fees and gates on redemption in case of market stress for the CNAV
Diversification	 5 % for a bank and 8 % for a group for Short term MMF, 10 % for a bank and 15 % for a group for Standard MMF
Liquidity	 Daily liquidity ratio at 10 % and weekly at 20 % for a short term or a standard VNAV Daily liquidity ratio at 15 % and weekly at 30 % for a CNAV

ECON commission proposal

WAM / WAL	 WAM capped at 60 days and WAL at 120 days for Short term MMF WAM capped at 6 months and WAL at 12 months for Standard MMF
Eligible assets	 Money market papers, deposits, repo and reverse, derivatives for hedging purposes, Ban of other MMF parts investments Investment in ABS or ABCP possible but still restrictive conditions :eligible at the LCR and assets with 397 days residual maturiy maximum and capped at 10 % of the assets.
Ratings	 Ban of external ratings usage for a fund Obligation to have an internal rating methodoly

Expected consequences

Diversification	 Negative for banks funding frrom short term MMF (5% bank /8 % group ratio) Positive for Govies investment
Eligible Assets	 Negative for ABCP/ABS due to asset duration limitation No possibility to invest in other MMF parts : reduction of the duration in bank papers
Liquidity	 Management of the funds in barbell due to 1wk ratio (30 or 20 %) : either very short term or investment at the WAL (120 days or 12 months), Very short duration due to the WAM/WAL rule : reduction of the duration in bank papers Initial duration for term money (cd's or deposits) for Crédit Agricole Group : 4 months in average for US MMF, 11 months in average for European MMF.
Ratings	 The lack of external rating may push investors to leave. Proposal : keep the actual framework with an obligation for an internal rating and a rotation in rating agencies

European MMF regulation

Heavy discussions

Three sides in Europe :

- Pro VNAV : France, Germany, Spain and Italy
- Pro CNAV : Irlande, Luxembourg, UK
- Anti CNAV : mainly other countries of EU where CNAV are forbidden

The ECON commission adopted the text on February 26th:

- Compromise between CNAV and VNAV
- But, only the very first step for the adoption of the regulation

Next Steps

Vote at the European parliament on April 27th-30th session,

Vote at the European council possibly before 30th of June

Value date of the regulation ?

If we have a positive vote at the Parliament in April: best estimate is H2 2016,

2 If we have a blocking vote at the Parliament : best estimate H1 2018